Ticker Symbol: 2633



# Taiwan High Speed Rail Corporation 1Q, 2024 Operation Report

2024.6.17



# **Safe Harbor Notice**

- The information contained in this presentation and its accompanying announcements, including content relating to business outlooks, financial operations, and business forecasts, is based on information derived from internal corporate data and external economic developments as a whole.
- The Company's actual operations, financial conditions, and operational performance may differ from forecasted information; this may be due to various factors including but not limited to market demand, changes in policies and regulations and overall economic conditions, and other factors or risks beyond the Company's control.
- The information provided in this presentation reflects the Company's current views about the future; correctness, completeness, or reliability of said views are not explicitly or implicitly expressed or warranted. The Company is not responsible for updating or amending changes or adjustments made to the contents of this presentation, if such changes or adjustments should occur in the future.
- For the convenience of readers, this presentation has been translated into English from an original Chinese version. If there is any conflict between the English version and the original Chinese version or any difference in the interpretation of the two versions, information in the Chinese-language presentation shall prevail.



# **AGENDA**

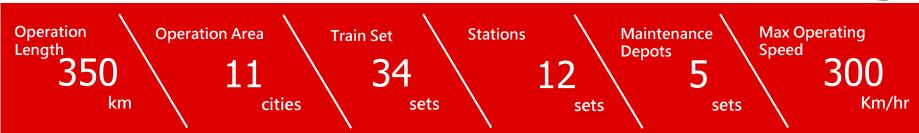
- I. OPERATIONAL OVERVIEW
- II. FINANCIAL RESULTS
- III. OPERATIONAL OUTLOOK



# I. OPERATIONAL OVERVIEW

## **Company Profile**







Weekly Schedule

Daily Two-way Service (WEEKEND)

Daily Two-way Service (WEEKDAY)

1,060

171

138

#### Passenger Transportation Services

 Offers direct train, semidirect train, and stopping train transport.



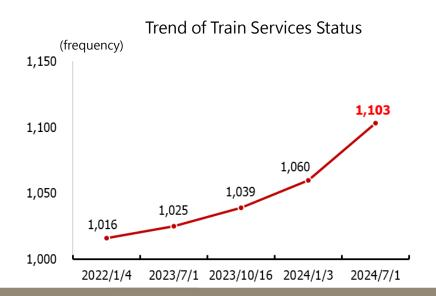
## Operation of Affiliated Business

- Space Leasing:(Convenience store, dining, service counter, etc.)
- Advertising Sales:(Lightboxes, wall space, column space, product displays, train decorations, etc.)
- Retail Business
- Trolley Sales
- Parking Lots at Stations

# **Transportation Capacity**





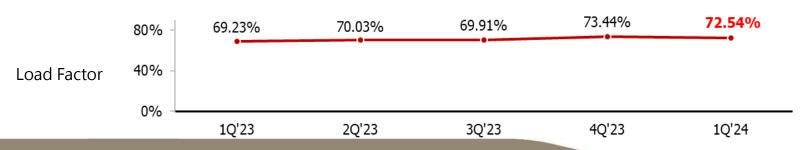


	Growth Rate of Frequency	Growth Rate of Seat-Km
1Q'24 (QoQ)	+ 3.0%	+ 2.7%
1Q'24 (YoY)	+ 5.2%	+ 4.8%

#### **Transportation Volume**



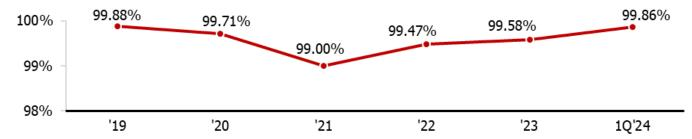
	1Q'24	4Q'23	QoQ	1Q'24	1Q'23	YoY
Passenger (thousand persons)	19,479	19,414	0.3%	19,479	17,574	10.8%
Passenger-km (mn-km)	3,369	3,320	1.5%	3,369	3,067	9.9%



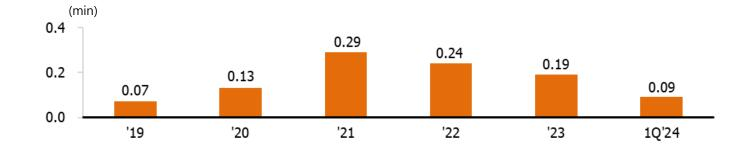
# **5-Year Operation Performance**



Punctuality (Delay<5min)



Avg. Delay Time

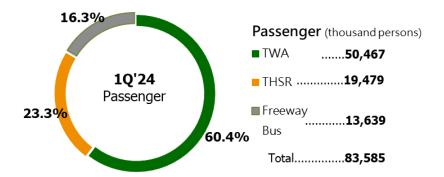


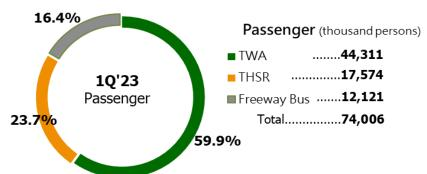
Accidents resulting in Liabilities

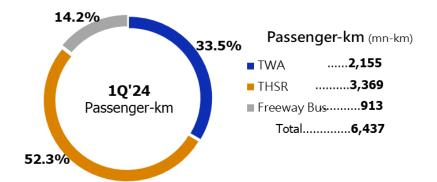
'19	'20	'21	'22	'23	1Q'24
0	0	0	0	0	0

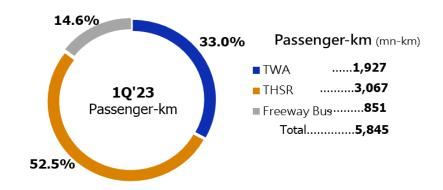
#### **Transportation Performance**



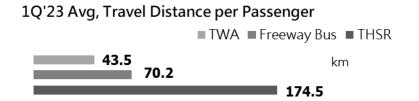












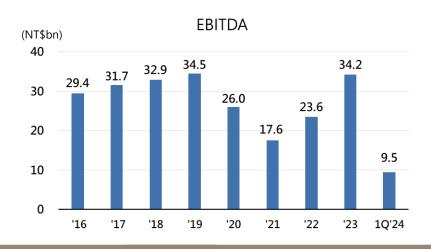


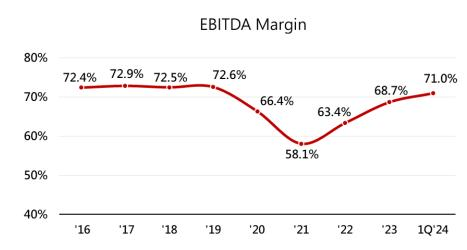
# **II. Financial Results**

#### **Profit & Loss and Financial Results**

1	
/	

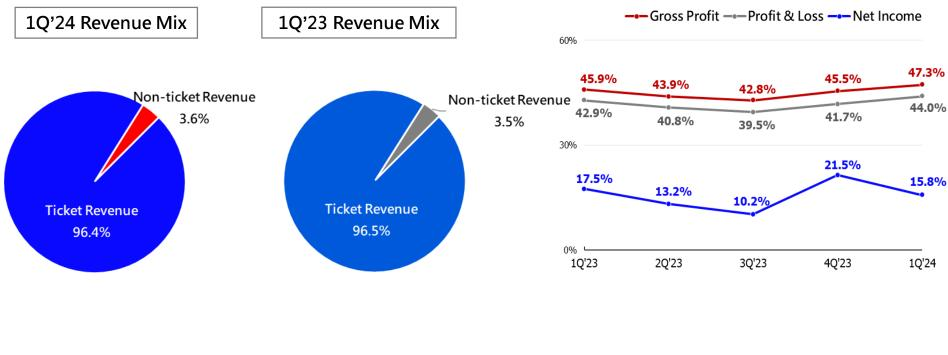
(NT\$million)	1Q'24	4Q'23	QoQ	1Q'24	1Q'23	YoY
Revenue	13,378	13,166	2%	13,378	12,149	10%
Gross Profit	6,333	5,989	6%	6,333	5,581	13%
Net Income	5,887	5,496	7%	5,887	5,206	13%
Interest Expense	(1,631)	(1,718)	-5%	(1,631)	(1,667)	-2%
Stabilization Injection (Expense)	(1,720)	(7,173)	-76%	(1,720)	(997)	73%
Benefits of Contract  Modification	-	6,832	-	-	-	-
Net Income After Tax	2,107	2,827	-25%	2,107	2,127	-1%
EPS (\$)	0.37	0.50	-26%	0.37	0.38	-3%
EBITDA	9,504	8,988	6%	9,504	8,573	11%
EBITDA Margin(%)	71.0%	68.3%	-	71.0%	70.6%	-





#### **Revenue Structure and Profit & Loss**





(NT\$million)	1Q'24	4Q'23	QoQ	1Q'24	1Q'23	YoY
Ticket Revenue	12,902	12,715	1.5%	12,902	11,725	10.0%
Non-ticket Revenue	476	450	5.7%	476	424	12.3%
Total	13,378	13,166	1.6%	13,378	12,149	10.1%

	1Q'24	'23	'22
Gross Profit	47.3%	44.6%	30.3%
Profit & Loss	44.0%	41.2%	26.7%
Net Income	15.8%	15.7%	10.2%

Note: Non-ticket revenues mainly include: rental income, advertising sales, and trolley sales.

#### **Cash Flows**



NT\$million	1Q'24	4Q'23	1Q'23
Cash flows from operating activities [note1]	1,867	7,583	7,137
Cash flows from investing activities [note2]	(8,398)	(3,619)	(1,731)
Cash flows from financing activities	(46)	12	0
Cash flows increase (decrease)	(6,576)	3,976	5,413
Cash and cash equivalent at the end of the period	10,993	17,569	21,972

Note 1: In 1Q, 2024, paid a one-time interest difference of \$5.77 bn in the sixth amendment of syndicated loan contract.

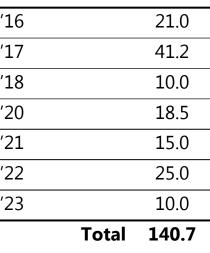
Note 2: The total net cash outflow of money market funds (MMF) and >3-mth fixed deposits/RP totaling \$3.99 bn, capital expenditure totaling \$4.42 bn in 1Q, 2024.

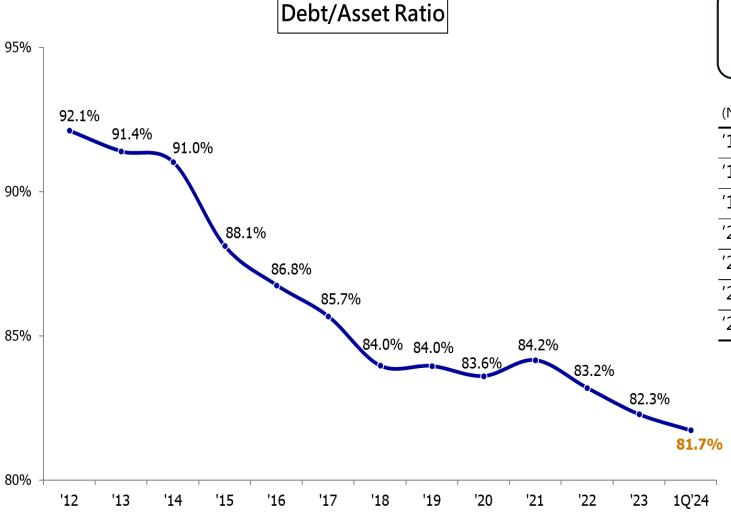
### **Financial Risk Management**







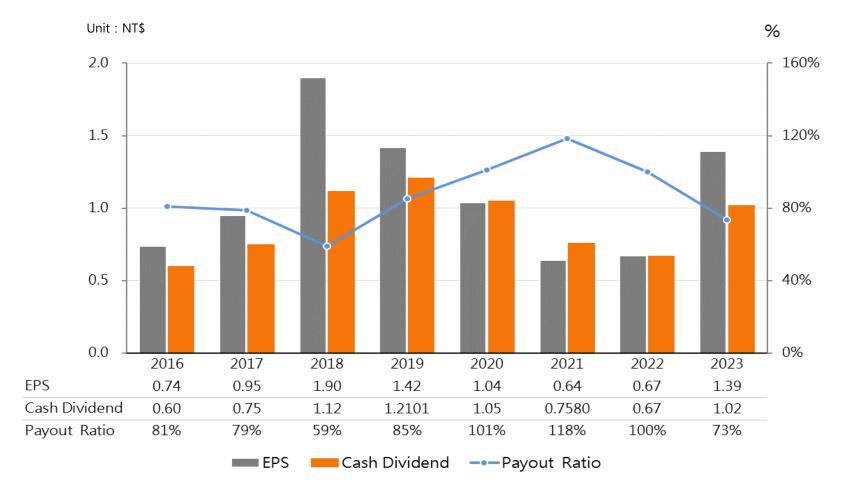




Note: Ratio of liabilities to assets = total liabilities/total assets

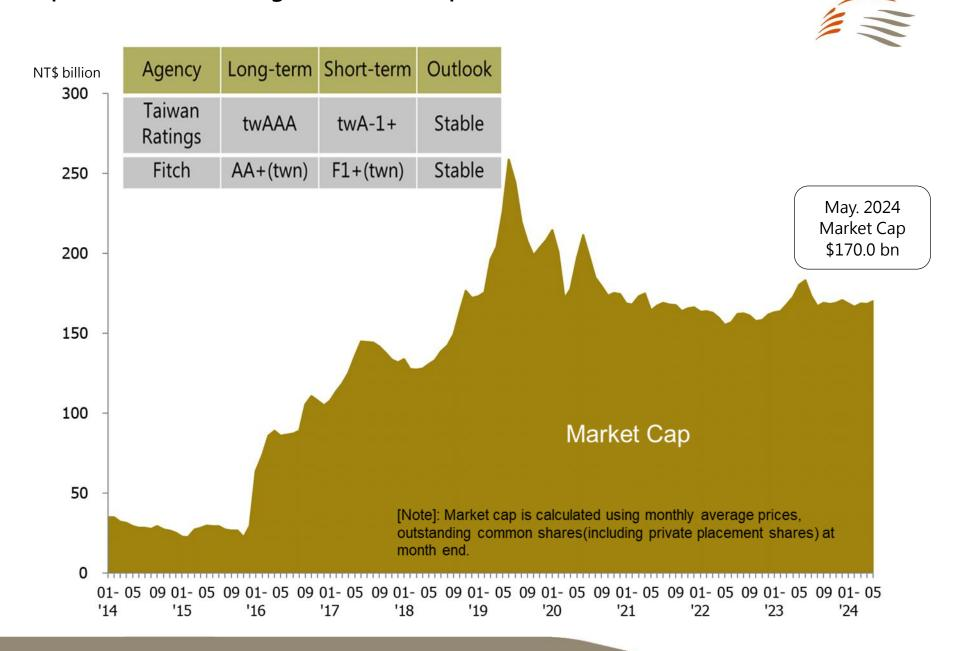
#### **EPS & Cash Dividend**





Note: The calculation of earnings per share is based on the weighted average number of ordinary shares of 5.628 billion shares.

#### **Corporate Credit Ratings & Market Cap**





# III · OPERATIONAL OUTLOOK

# **Operational Growth Strategy**



#### Revenue Growth Momentum

In response to the basic travel needs for business and commuting, we will increase train services in a timely manner, develop new customer sources, promote the diversification of tourism products, and optimize the mobile ticket purchasing platform:

- ✓ Increase the regular and short-term train schedule, and temporarily adjust cabin type for the non-reserved seats.
- Enhance the cross-industry cooperation to expand passenger sources and add promotions during offpeak hours.
- ✓ Launch diversified products for the international travel market, aiming at T-holidays/hotel and overseas coupons.
- Extend the TGo membership management and develop precision marketing and points economy.
- ✓ Increase non-ticket revenue through co-branded products and stores.







#### **ESG Promote and Awards**



# To be the platform for advancement and enjoyment.

THSRC not only provides passengers with safe, fast, and punctual transportation services, but also cooperates and builds alliances with external industries to enhance our railway capabilities. THSRC also strives to provide passengers with comprehensive, high-quality life experiences through integration of advanced technology, local culture, and environmental protection.



Received the Taiwan Corporate
Sustainability Awards for 7 consecutive
years. 2017-2023


Won the "Gold Award" for Corporate Sustainability Report



Selected as a constituent of the FTSE4Good TIP Taiwan ESG Index for 6 consecutive years. 2019-2024



Selected for the TWSE RA Taiwan Employment Creation 99 Index for 4 consecutive years. 2020-2023



Selected for the National Brand Yushan Award for 4 consecutive years. 2020-2023

Received the first prize in the Outstanding Enterprise Category

Received top 5% ranking in the Corporate Governance Evaluation for 7 consecutive years. 2018-2024

Selected as one of the Top 100 Global Sustainable Companies by Corporate Knights for 2 consecutive years.



To learn more about THSRC, please visit http://www.thsrc.com.tw

